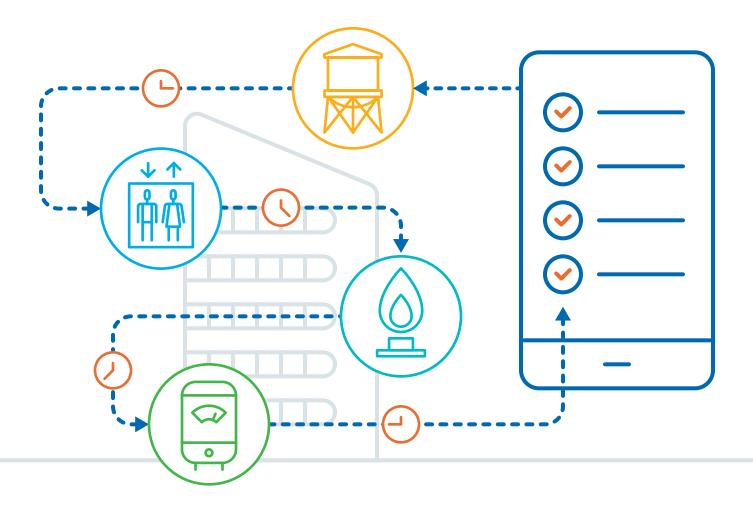


# The InCheck<sup>m</sup> Guide To Inspections

Minimize Risk By Getting More Seen (In Less Time) Across Your Portfolio



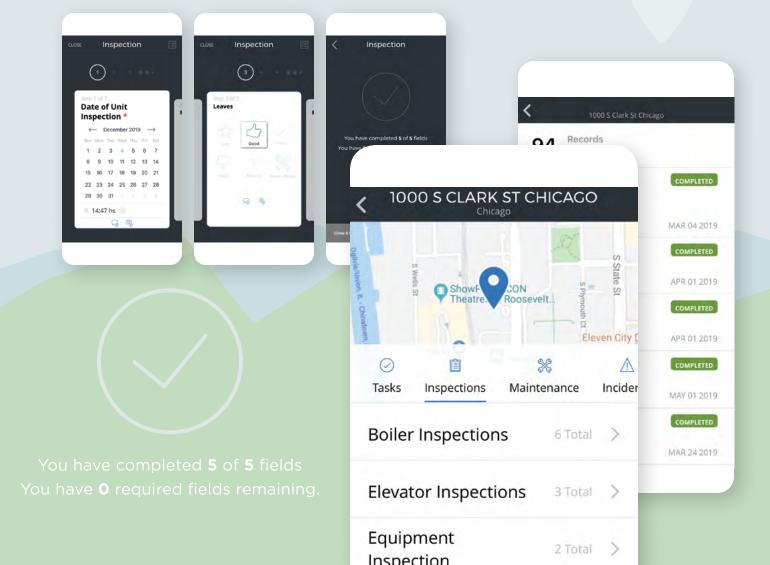
In property management, hidden costs lurk around every corner (and equipment piece, and unit, and floor, and...). Missing even one item on your inspection checklist can lead to random malfunctions or unaccounted expenses in your budget.

That's why InCheck users are more protected against the unexpected - with custom inspection templates and easy, swipe-through steps on the InCheck Mobile App, nothing falls through the cracks. Your buildings (and everything in them) are seen more frequently, with less chances for expensive surprises.

# Here are 3 key ways InCheck users perform faster, better inspections $\rightarrow$

# Make Inspections Consistent, Automatically

The more consistent your inspections are, the more they can help you run better buildings.



Consistency doesn't just mean performing the same inspections over and over again. It means checking the same components during every boiler inspection. Covering the same ground during all your grounds inspections.

When each step in every inspection is always observed and documented, there's a lesser chance of expensive surprises popping up.

By following built-in inspection templates in your InCheck account, you'll see cracks in the concrete long before they become property hazards. And whether your inspections are weekly, monthly, annually, or anything in between, you'll always be able to compare records to find trends, patterns, and disruptions.

### **Key Features**



#### SCHEDULED INSPECTIONS

Automatically recurring inspections means your team can start work without you having to lift a finger





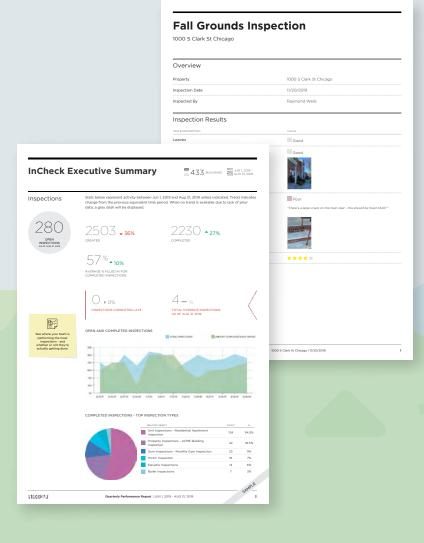
NAVIGATE WITH EASE Navigate simple swipe-through steps on the InCheck Mobile App te

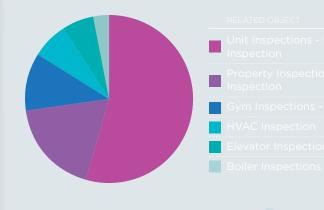
BEST PRACTICE LIBRARY Hundreds of inspection templates to copy or customize, in addition to your company's own inspections



# More Oversight Without More Work

Access on-demand information to make the best business decisions.





Having to constantly follow up with people in the field takes you away from working on growing your business. Still, it's important to know what's happening at your buildings, and to have access to this information whenever you need it.

## Imagine knowing what your team was doing without having to make another phone call, or sift through another email - imagine how much time you would save.

InCheck reports show you everything you need to know at the click of a button - whether it's for an individual inspection or your company's overall inspection analytics. So if you want more details on a recent check-in, or you want to see which inspections are taking up most of your team's time, we've got you covered. This way, you can adjust your inspection strategy based on actual data, keeping your staff and your budget on track.

### **Key Features**



#### HIGH LEVEL ANALYTICS

Executive-level analytics for inspections across your portfolio, including automatically recurring reports



#### **DETAILED REPORTS**

Professional, presentation-quality inspection reports featuring notes, pictures, and more

# **3** Even Faster Inspection Follow-Ups

Taking the next steps are infinitely faster when they're automated.

1 Details					0	1. Sec		
ISK LIST			(	🗆 Assign all	tasks to			
	Task Name			Assignee		Due D	Pate	
8	Perform Inspection			Building M	faintenance × =	益	Due Date	
	Inspection: Pest Inspection - Staff Walkthr Show Task Details	ough	(Unit	t Inspections)				
Q	Schedule Exterminator Visit			Bill Fisher ×		曲	Dué Daté	
	Show Task Details						_	
0	Store Pest Control Report	ŧ	0	¢	Follow Up with Tenant		Property Management Team N/S	0 105 Elliot Pl Bronx - Unit 1C
	Document Management: Pest Control Re	ŧ	0		Store Pest Control Report		Bill Fisher	105 Elliot Pl Bronx
	Show Task Details	ŧ	0	\$	Schedule Exterminator Visit		Bill Fisher	© 105 Elliot Pl Bronx - Unit 1C
0	Follow Up with Tenant	٠			Perform Inspection		Building Maintenance	105 Elliot Pl Bronx - Unit 1C
	Show Task Details							


Of course, inspections are just the first step to ensure everything at your buildings is running smoothly. Following up - making sure vendors are called, things are fixed, and work is done - is critical to ensuring inspection results make a lasting impact on your portfolio.

And the faster your team is able to respond, the happier your tenants are making them less likely to leave.

InCheck's built-in Workflows let your team instantly take action on inspection results, ensuring work gets done as quickly as possible.


With the click of a button, tasks are assigned to the right people, teams, or roles across your organization. And since everything in InCheck is trackable, you'll know exactly what's getting done and when - keeping your tenants more informed & much happier.

### **Key Features**



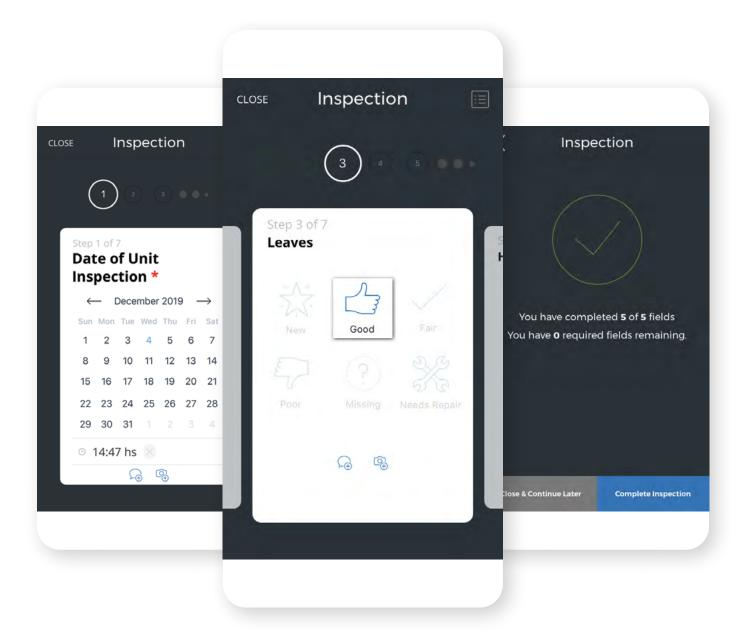
#### **DEPLOY PROJECTS QUICKLY**

Multi-step Workflows outline the way you want things done across your portfolio



#### FLEXIBLE TASK ASSIGNMENTS

Automatic task assignments to specific groups of users (Teams & Roles) gives you flexibility and coverage to ensure work is performed ASAP



Management organizations that use InCheck inspections experience **BETTER CONSISTENCY, MORE OVERSIGHT**, and **FASTER FOLLOW-UP** across their portfolio. It's the best way to ensure your buildings - and everything in it - are always in working order, saving your budget & sparing your tenants from any unwanted surprises. We knew logging inspections with paper and pen wasn't cutting it. But WE HAD NO IDEA HOW MUCH MORE WE COULD GET DONE WITH INCHECK'S APP. Inspections are done and saved automatically, so we can focus on all the other things we have to do.

> - Ilsoo Kim Facilities Director



## We can help you find a better way to do inspections

