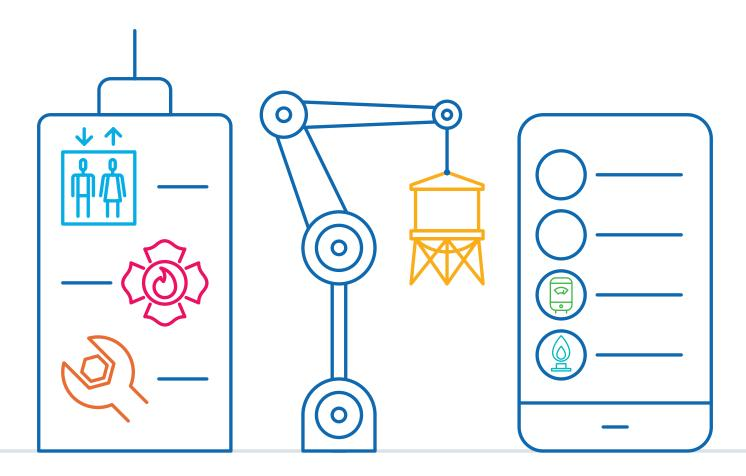


The InCheck[™] Guide To Smart Automation

The Key To Executing Your Property Operations Plan, Seamlessly



The business of property management is inherently human - running properties that touch on every aspect of peoples' lives, from their homes, to where they work, learn, and play.

But human resources are limited, and sometimes limiting. Tending to the complex needs of buildings and the people within those buildings is a massive challenge that only grows as our communities evolve and change. There are only so many hours in a day, and so many people on your staff. And yet the must-do list continues to grow.

That's where smart automation comes in. At its simplest, automation connects processes and operational logistics so your team can focus on what they do best (instead of paperwork, lost messages, and other time wasters). But it doesn't stop there. Automation needs to be smart so it can understand the human side of your business – the decisions or next steps that need to happen for every scenario, project, or incident.

Simply put, smart automation is your secret weapon for building a more scalable, efficient business by improving the way you operate.



Here are ways
InCheck uses smart
automation to help you
run better buildings

1

Work The Right Way

InCheck's Workflows clearly outline your team's Standard Operating Procedures, so work is done the right way - your way - every time.

1000 S Clark St Chicago - Unit 4 Residential Tenant Move Out DETAILS Residential Tenant Move Out Triggered By: Brian Sakevich This template outlines the steps to take when a tenant moves out of a residential building Description: TASKS Status Created By Creation Date Assigned To Due Date Confirm Move-Out Date Brian Sakevich Feb 26, 2020 1:17 pm Frank Sputo Feb 26, 2020 1:17 pm Brian Sakevich Property Management Team J/S Collect Final Month's Rent Brian Sakevich Feb 26, 2020 1:17 pm Frank Sputo Obtain Proof of Moving Company's Insurance Brian Sakevich Feb 26, 2020 1:17 pm Frank Sputo Notify Building Staff of Move-Out Date Brian Sakevich Feb 26, 2020 1:17 pm Property Management Team J/S Notify Leasing Team of Vacancy Brian Sakevich Feb 26, 2020 1:17 pm Property Management Team I/S Prepare Common Areas for Move ke Pictures Brian Sakevich Feb 26, 2020 1:17 pm Raymond Wells Obtain Tenant Contact Inforn Feb 26, 2020 1:17 pm Collect Keys Brian Sakevich Feb 26, 2020 1:17 pm Raymond Wells Change the Locks an Sakevich Feb 26, 2020 1:17 pm Building Maintenance - Raymond Wells **:**■ View as Detailed Task Lis Til Delete Workflow Lack of oversight can often lead to operational inconsistencies, which can impact tenant relationships or NOI. Knowing exactly what your team is doing – and that they're doing the right thing – is critical for ensuring the success of your operating plan.

That's why InCheck's Workflows take complex, multi-step projects and save them as easy-to-follow Standard Operating Procedures – ensuring that anyone on your team knows exactly how to complete specific types of work, from start to finish.

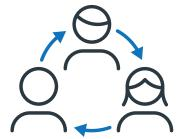
With InCheck's Workflows, everyone performs their work the way they would do it if you were there, personally instructing them.

How It Works



CLEAR DETAILS

Details within each Workflow clearly outline responsibilities for each step of a project. That way, even your newest staff member knows exactly how you want something handled. And if you want to make changes to any process, it's easily done and updated.



TRACKABLE STATUS

Workflows (and the individual Tasks within them) are easily tracked, so you can review the status of any project, anytime – without searching through emails, texts, or making several phone calls.



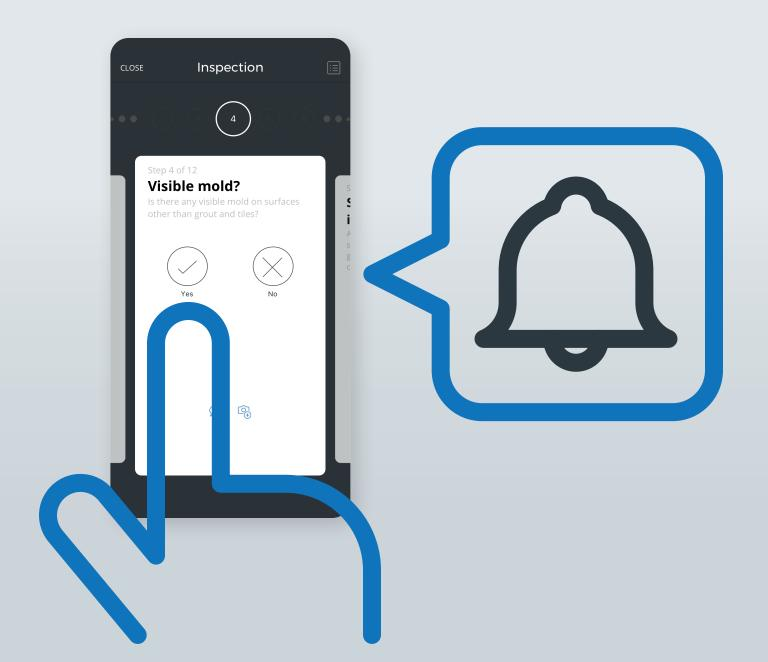
KEY ANALYTICS

Review and compare work assigned to buildings, groups of buildings, teams, or even individuals. Identify patterns and areas of improvement.

2

Assign Work Automatically

InCheck knows when specific work needs to be triggered, so it's always done on time and under budget.



There's what seems like a million things that need doing every day, at every property across your portfolio. That's in addition to all the work focused on growing your business. And if one thing falls through the cracks, it could increase your company's exposure to risk.

That's why InCheck has several ways to automatically trigger work exactly when it's needed, reducing risk at your properties and ensuring your portfolio runs like a well-oiled machine - without you having to waste time manually tracking things down.

From regular document renewals to immediate follow-ups for an onsite incident, the right Workflows are automatically assigned to your team exactly when they need to happen, without you having to lift a finger.

Key Automatic Triggers



SCHEDULED ROUTINES

Things that need to happen on a regular basis - weekly, monthly, annually, and more



INSPECTION RESULTS

Trigger key Workflows and Standard Operating Procedures from information recorded in the field



UPCOMING DUE DATES

Expiration and renewal dates for key documents or projects



INCIDENT REPORT DATA

The right follow-up Workflows are assigned based on what happened, and what's documented



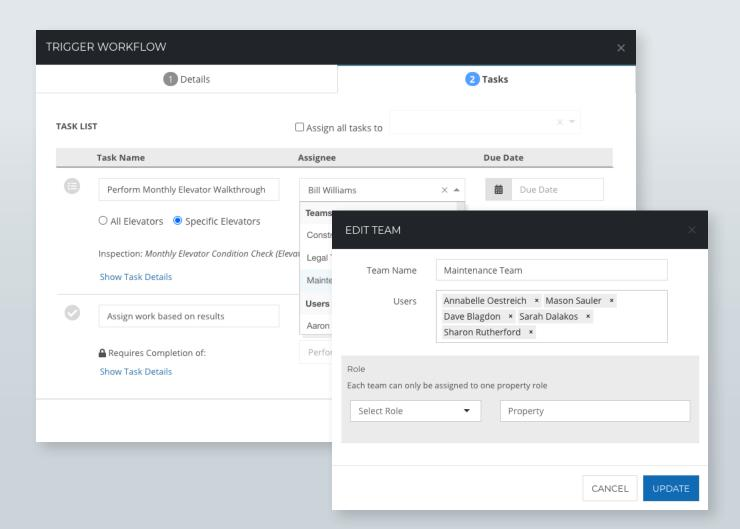
CHANGES IN OTHER PLATFORMS

InCheck connects with solutions like Yardi to make move-out work more automated

3

Work The Way Your Company Is Organized

Whether you work in teams, by role, or a combination of both - InCheck is built to work the way your team does.



When you want work done on time, assigning it to the right person is critical. But sometimes the "right person" is out of the office, or already has too much on their plate. And sometimes there's more than one "right person" that can get the job done.

So how do you ensure work assignment is flexible, and things happen when they're supposed to?

InCheck lets you assign Tasks to teams, designated roles, or individuals, giving you the ultimate flexibility to get work done.

Flexible Work Assignment



ASSIGN TO TEAMS

Tasks are assigned to a group of people, like a maintenance team or a back office team.

Users can pick up and complete work as they're able, no matter who is on or off the schedule.



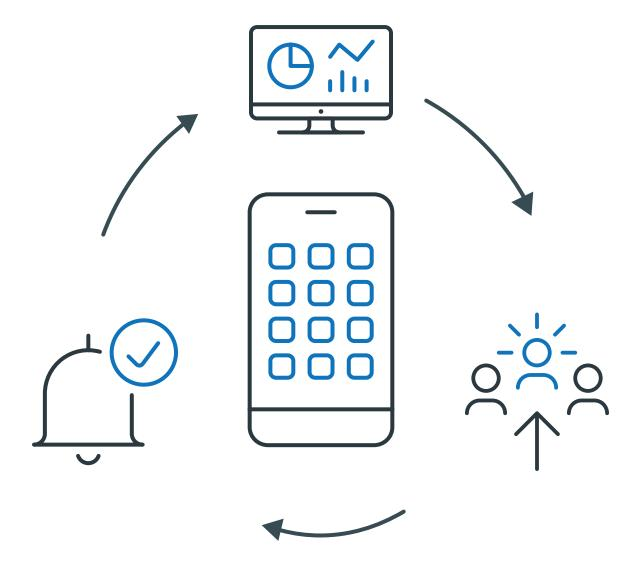
ASSIGN TO ROLES

Tasks are assigned to a specific role, like a property manager or finance manager. InCheck is smart enough to know who your property manager is at each building, so work always gets to the right person.



ASSIGN TO INDIVIDUALS

Tasks are assigned directly to a specific person, so they'll be notified anytime they're needed across your portfolio.



Property management teams everywhere are starting to take advantage of smart automation technology to cut inefficiencies and enforce their operations plan. Implementing solutions like InCheck puts your team at a significant advantage – not just over the competition, but for any challenges, changes, and disruptions the industry faces in the coming years.

Our COVID-19 cleaning checklist is something we were able to do with InCheck, and have an immediate benefit... WE COULD NOT HAVE DONE THIS WITHOUT THE TEAM AT SITECOMPLIATION.

Will SmithRisk Manager - Progressive Management



Automate the way your team operates

CONTACT OUR TEAM:



800.564.1152



sales@sitecompli.com



sitecompli.com/incheck

